# Goffstown High School Parent/Guardian Survey

Sunday, August 14, 2016

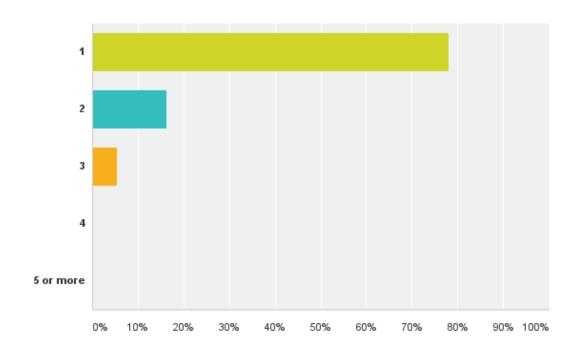
#### 165

**Total Responses** 

Date Created: Thursday, June 02, 2016

Complete Responses: 137

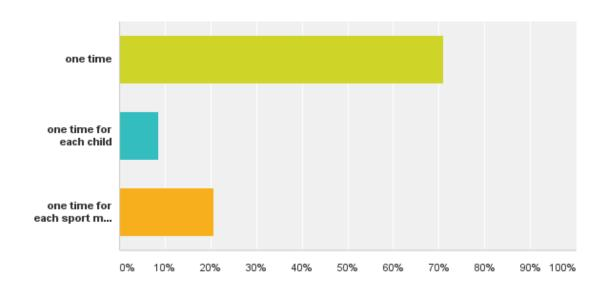
### Q1: How many of your children participated in Goffstown High School athletic programs during the 2015-2016 school year?



### Q1: How many of your children participated in Goffstown High School athletic programs during the 2015-2016 school year?

Answer Choices	Responses	
1	78.18%	129
2	16.36%	27
3	5.45%	9
4	0.00%	0
5 or more	0.00%	0
Total		165

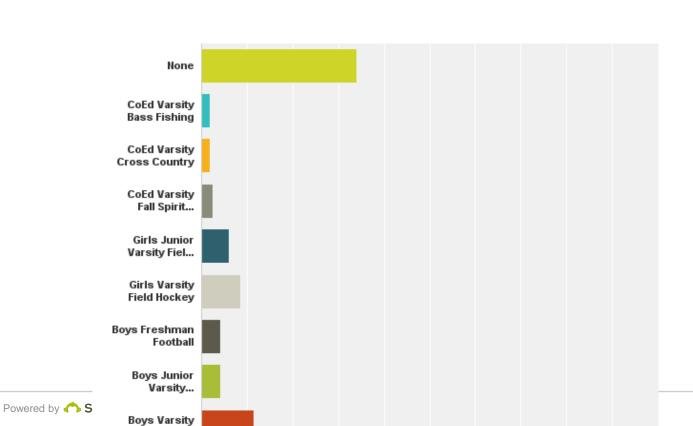
#### Q3: I would like to complete this survey



#### Q3: I would like to complete this survey

Answer Choices	Responses	
one time	70.91%	117
one time for each child	8.48%	14
one time for each sport my child(ren) played	20.61%	34
Total		165

# the 2015-2016 school year for which you are providing your opinion:



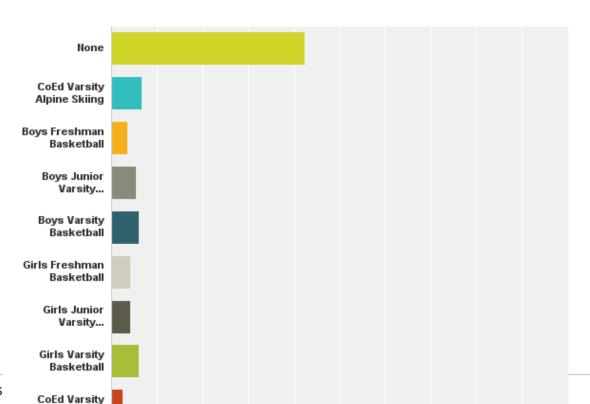
#### the 2015-2016 school year for which you are providing your opinion:

Answered: 165 Skipped: 0

Ans	swer Choices	Responses	
	None	33.94%	56
	CoEd ∀arsity Bass Fishing	1.82%	3
	CoEd Varsity Cross Country	1.82%	3
	CoEd Varsity Fall Spirit Squad	2.42%	4
	Girls Junior ∀arsity Field Hockey	6.06%	10
	Girls ∀arsity Field Hockey	8.48%	14
	Boys Freshman Football	4.24%	7
	Boys Junior ∀arsity Football	4.24%	7
	Boys ∀arsity Football	11.52%	19
	Boys Junior ∀arsity Golf	1.21%	2
	Boys ∀arsity Golf	2.42%	4
	Bovs Junior Varsity Soccer	7.88%	13

Boys Junior Varsity Soccer

# the 2015-2016 school year for which you are providing your opinion:





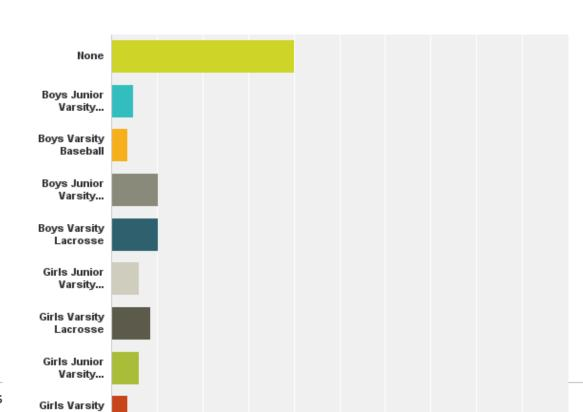
# the 2015-2016 school year for which you are providing your opinion:

Answered: 165 Skipped: 0

Powered by

Answer (	Choices	Responses	
None		42.42%	70
CoEd	l ∀arsity Alpine Skiing	6.67%	11
Boys	Freshman Basketball	3.64%	6
Boys	s Junior ∀arsity Basketball	5.45%	9
Boys	s ∀arsity Basketball	6.06%	10
Girls	Freshman Basketball	4.24%	7
Girls	Junior ∀arsity Basketball	4.24%	7
Girls	Varsity Basketball	6.06%	10
CoEd	l ∀arsity Bowling	2.42%	4
Girls	Varsity Gymnastics	1.82%	3
Boys	s ∀arsity Ice Hockey	4.24%	7
CoEd	Varsity Swimming	3.03%	5

## during the 2015-2016 school year for which you are providing your opinion:



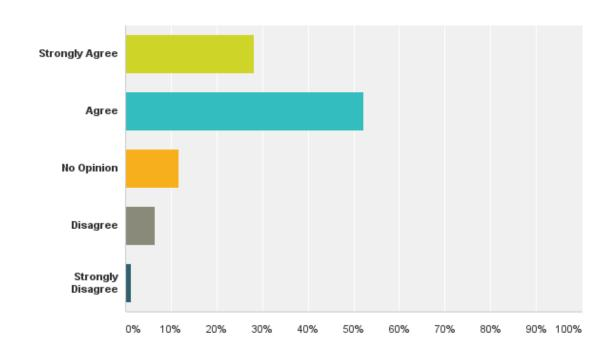


#### during the 2015-2016 school year for which you are providing your opinion:

Answered: 165 Skipped: 0

	Answer Choices	Responses	
	None	40.00%	66
_	Boys Junior ∀arsity Baseball	4.85%	8
_	Boys ∀arsity Baseball	3.64%	6
_	Boys Junior ∀arsity Lacrosse	10.30%	17
_	Boys ∀arsity Lacrosse	10.30%	17
_	Girls Junior Varsity Lacrosse	6.06%	10
_	Girls ∀arsity Lacrosse	8.48%	14
_	Girls Junior Varsity Softball	6.06%	10
_	Girls ∀arsity Softball	3.64%	6
	CoEd Varsity Spring Track	7.88%	13
	Boys ∀arsity Tennis	3.03%	5
Powered by 6	Girls Varsity Tennis	3.03%	5

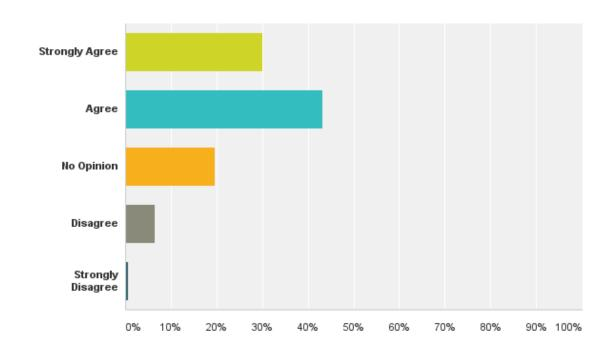
### Q7: I am familiar with the mission and goals of the athletic department.



### Q7: I am familiar with the mission and goals of the athletic department.

Answer Choices	Responses	
Strongly Agree	28.10%	43
Agree	52.29%	80
No Opinion	11.76%	18
Disagree	6.54%	10
Strongly Disagree	1.31%	2
Total		153

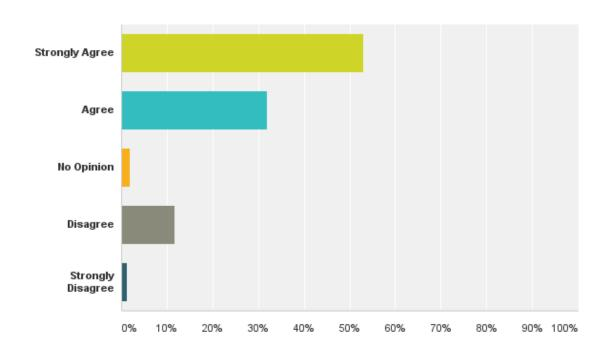
### Q8: The athletic mission reflects the values of the school and community.



### Q8: The athletic mission reflects the values of the school and community.

Answer Choices	Responses	
Strongly Agree	30.07%	46
Agree	43.14%	66
No Opinion	19.61%	30
Disagree	6.54%	10
Strongly Disagree	0.65%	1
Total		153

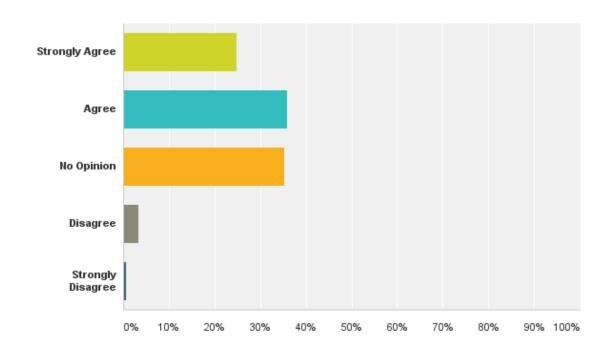
#### Q9: Participation in high school athletics is a positive experience.



#### Q9: Participation in high school athletics is a positive experience.

Answer Choices	Responses	
Strongly Agree	52.94%	81
Agree	32.03%	49
No Opinion	1.96%	3
Disagree	11.76%	18
Strongly Disagree	1.31%	2
Total		153

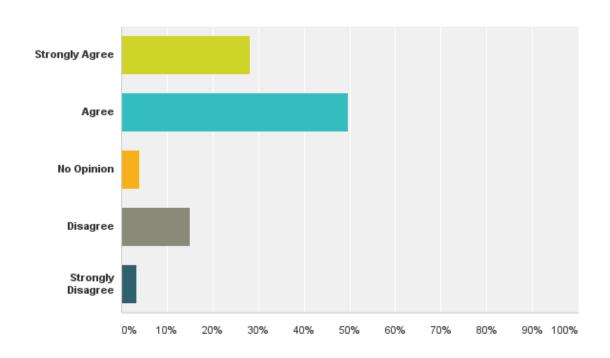
### Q10: The athletic department encourages participation in more than one sport.



### Q10: The athletic department encourages participation in more than one sport.

Answer Choices	Responses	
Strongly Agree	24.84%	38
Agree	35.95%	55
No Opinion	35.29%	54
Disagree	3.27%	5
Strongly Disagree	0.65%	1
Total		153

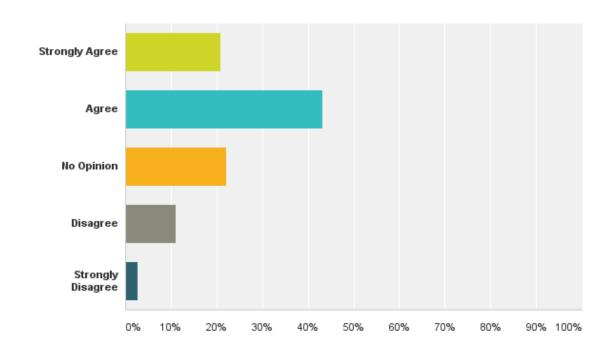
#### Q11: Expectations of student athletes are fair and equitable.



#### Q11: Expectations of student athletes are fair and equitable.

Answer Choices	Responses	
Strongly Agree	28.10%	43
Agree	49.67%	76
No Opinion	3.92%	6
Disagree	15.03%	23
Strongly Disagree	3.27%	5
Total		153

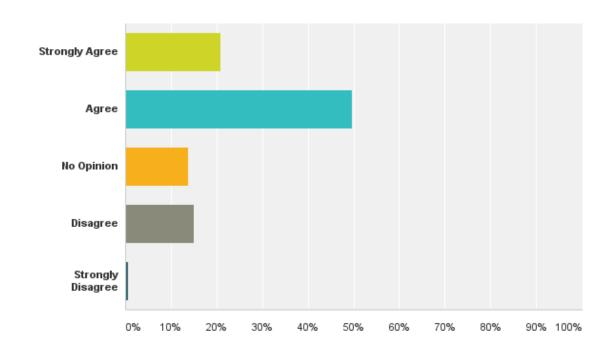
### Q12: Rules of conduct listed in the Athletic Handbook are effectively followed.



### Q12: Rules of conduct listed in the Athletic Handbook are effectively followed.

Answer Choices	Responses	
Strongly Agree	20.92%	32
Agree	43.14%	66
No Opinion	22.22%	34
Disagree	11.11%	17
Strongly Disagree	2.61%	4
Total		153

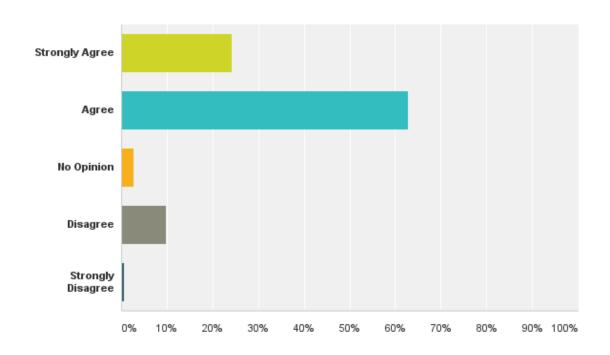
#### Q13: In general, athletic policies and procedures are clearly communicated and effective.



#### Q13: In general, athletic policies and procedures are clearly communicated and effective.

Answer Choices	Responses
Strongly Agree	<b>20.92</b> % 32
Agree	<b>49.67</b> % 76
No Opinion	<b>13.73</b> % 21
Disagree	<b>15.03</b> % 23
Strongly Disagree	0.65%
Total	153

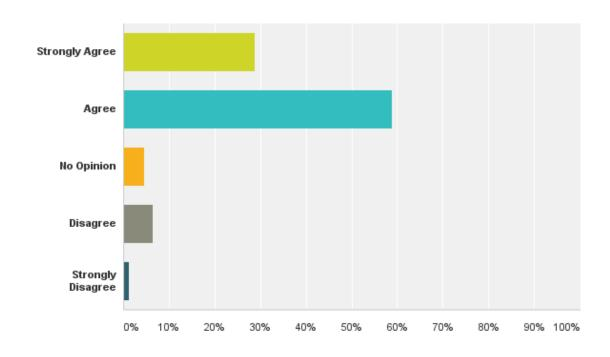
#### Q14: Demands of practice schedules are reasonable.



#### Q14: Demands of practice schedules are reasonable.

Answer Choices	Responses	
Strongly Agree	24.18%	37
Agree	62.75%	96
No Opinion	2.61%	4
Disagree	9.80%	15
Strongly Disagree	0.65%	1
Total		153

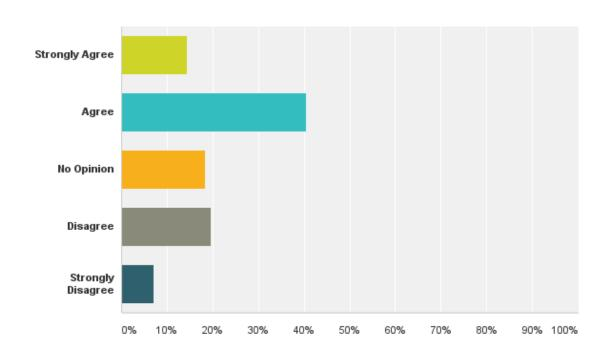
### Q15: An appropriate balance exists between athletics and academics.



#### Q15: An appropriate balance exists between athletics and academics.

Answer Choices	Responses	
Strongly Agree	28.76%	44
Agree	58.82%	90
No Opinion	4.58%	7
Disagree	6.54%	10
Strongly Disagree	1.31%	2
Total		153

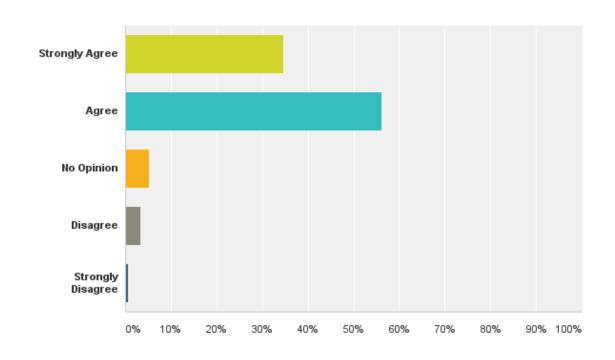
#### Q16: The athletic program is well administered.



#### Q16: The athletic program is well administered.

Answer Choices	Responses
Strongly Agree	<b>14.38</b> % 22
Agree	<b>40.52</b> % 62
No Opinion	<b>18.30%</b> 28
Disagree	<b>19.61%</b> 30
Strongly Disagree	<b>7.19</b> % 11
Total	153

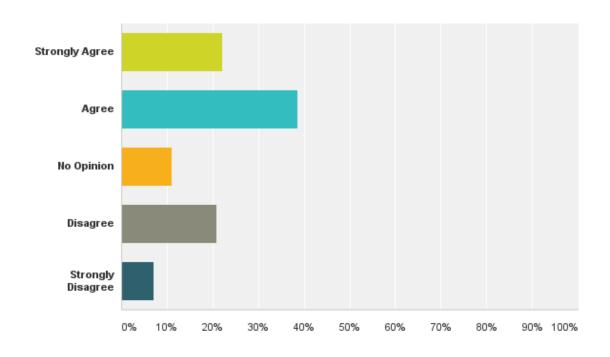
#### Q17: Sports offerings are sufficient to accommodate the interests of most students.



#### Q17: Sports offerings are sufficient to accommodate the interests of most students.

Answer Choices	Responses	
Strongly Agree	34.64%	53
Agree	56.21%	86
No Opinion	5.23%	8
Disagree	3.27%	5
Strongly Disagree	0.65%	1
Total		153

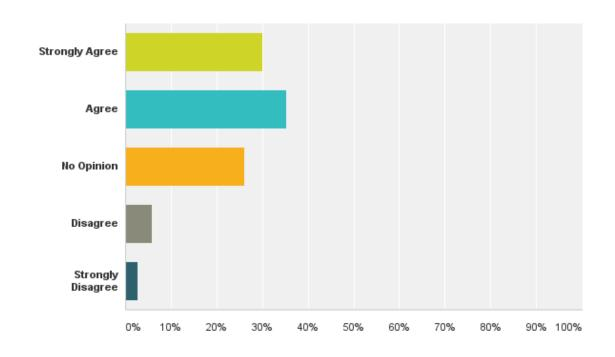
### Q18: Coaches develop skill goals for each individual student and assess each player in relation to these goals.



### Q18: Coaches develop skill goals for each individual student and assess each player in relation to these goals.

Answer Choices	Responses	
Strongly Agree	22.22%	34
Agree	38.56%	59
No Opinion	11.11%	17
Disagree	20.92%	32
Strongly Disagree	7.19%	11
Total		153

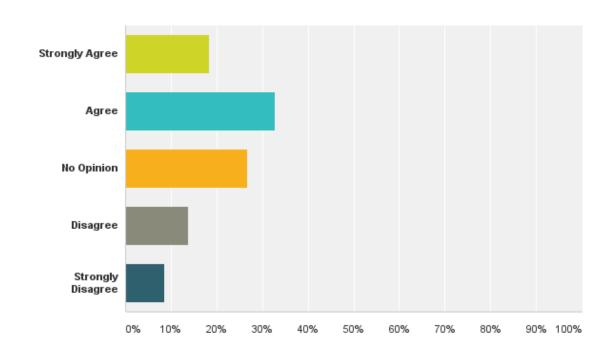
## Q19: Principal McBride is positive and supportive of athletic programs.



## Q19: Principal McBride is positive and supportive of athletic programs.

Answer Choices	Responses	
Strongly Agree	30.07%	46
Agree	35.29%	54
No Opinion	26.14%	40
Disagree	5.88%	9
Strongly Disagree	2.61%	4
Total		153

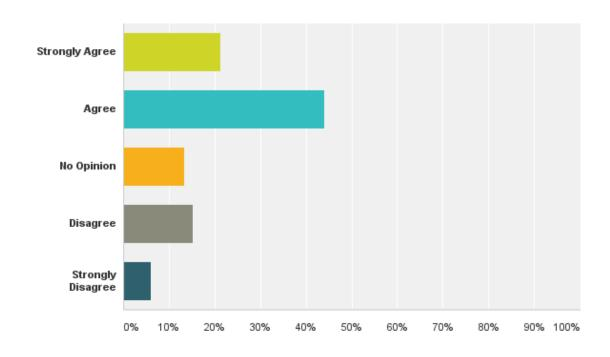
## Q20: Athletic Director Fountain is positive and supportive of athletic programs.



## Q20: Athletic Director Fountain is positive and supportive of athletic programs.

Answer Choices	Responses	
Strongly Agree	18.30%	28
Agree	32.68%	50
No Opinion	26.80%	41
Disagree	13.73%	21
Strongly Disagree	8.50%	13
Total		153

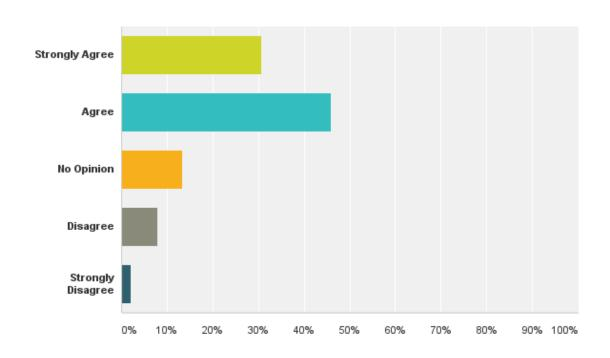
## Q21: Coaches are generally fair in choosing teams and playing athletes.



## Q21: Coaches are generally fair in choosing teams and playing athletes.

Answer Choices	Responses	
Strongly Agree	21.33%	32
Agree	44.00%	66
No Opinion	13.33%	20
Disagree	15.33%	23
Strongly Disagree	6.00%	9
Total		150

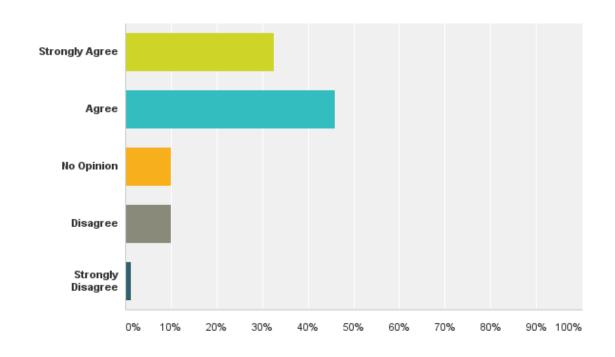
#### **Q22: Coaches teach positive values to athletes.**



#### **Q22: Coaches teach positive values to athletes.**

Answer Choices	Responses
Strongly Agree	<b>30.67%</b> 46
Agree	<b>46.00%</b> 69
No Opinion	<b>13.33</b> % 20
Disagree	<b>8.00</b> % 12
Strongly Disagree	2.00% 3
Total	150

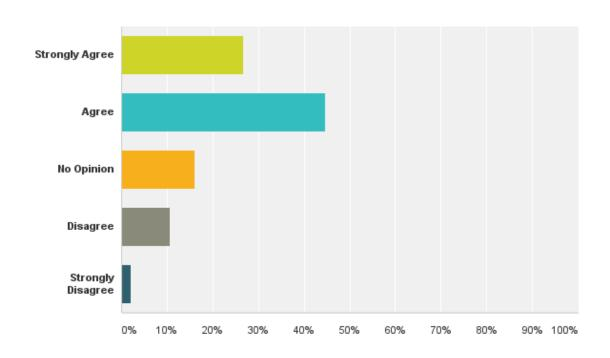
# Q23: Coaches demonstrate competence in teaching about their sport.



## Q23: Coaches demonstrate competence in teaching about their sport.

Answer Choices	Responses	
Strongly Agree	32.67%	49
Agree	46.00%	69
No Opinion	10.00%	15
Disagree	10.00%	15
Strongly Disagree	1.33%	2
Total		150

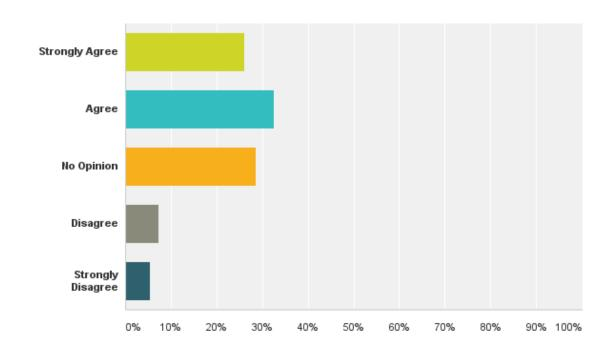
#### Q24: Coaches demonstrate competence in game strategies.



#### Q24: Coaches demonstrate competence in game strategies.

Answer Choices	Responses
Strongly Agree	<b>26.67</b> % 40
Agree	<b>44.67%</b> 67
No Opinion	<b>16.00%</b> 24
Disagree	<b>10.67%</b> 16
Strongly Disagree	2.00% 3
Total	150

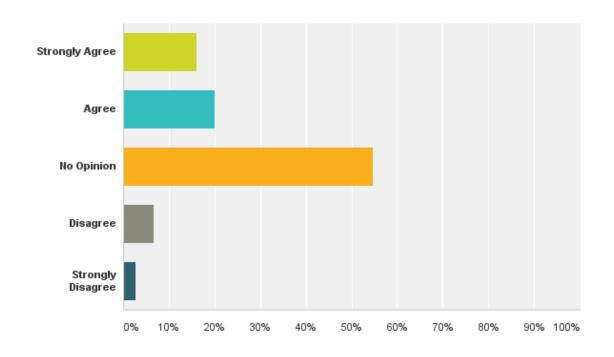
## Q25: Athletes can approach coaches freely to discuss personal issues.



## Q25: Athletes can approach coaches freely to discuss personal issues.

Answer Choices	Responses	
Strongly Agree	26.00%	39
Agree	32.67%	49
No Opinion	28.67%	43
Disagree	7.33%	11
Strongly Disagree	5.33%	8
Total		150

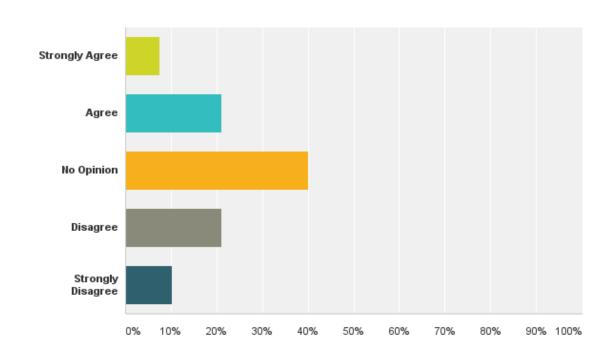
#### Q26: Coaches provide guidance and assistance to studentathletes intending to play in college.



#### Q26: Coaches provide guidance and assistance to studentathletes intending to play in college.

Answer Choices	Responses	
Strongly Agree	16.00%	24
Agree	20.00%	30
No Opinion	54.67%	82
Disagree	6.67%	10
Strongly Disagree	2.67%	4
Total		150

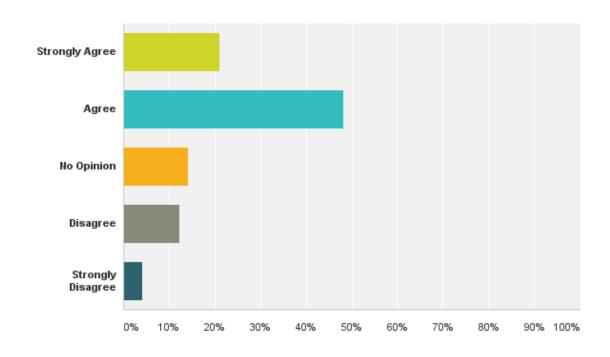
#### Q27: Parent input regarding athletic programs is valued.



#### Q27: Parent input regarding athletic programs is valued.

Answer Choices	Responses	
Strongly Agree	7.48%	11
Agree	21.09%	31
No Opinion	40.14%	59
Disagree	21.09%	31
Strongly Disagree	10.20%	15
Total		147

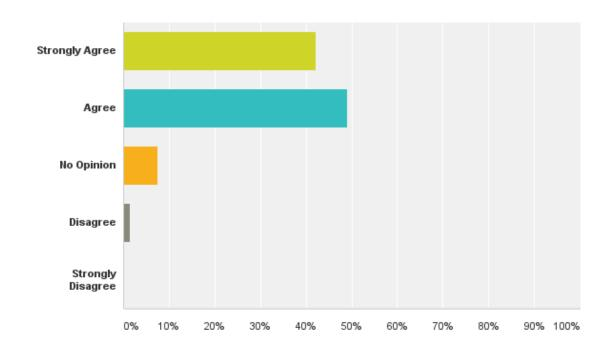
## Q28: Athletic achievements are given appropriate exposure within the school.



## Q28: Athletic achievements are given appropriate exposure within the school.

Answer Choices	Responses
Strongly Agree	<b>21.09</b> % 31
Agree	<b>48.30</b> % 71
No Opinion	<b>14.29</b> % 21
Disagree	<b>12.24</b> % 18
Strongly Disagree	<b>4.08</b> % 6
Total	147

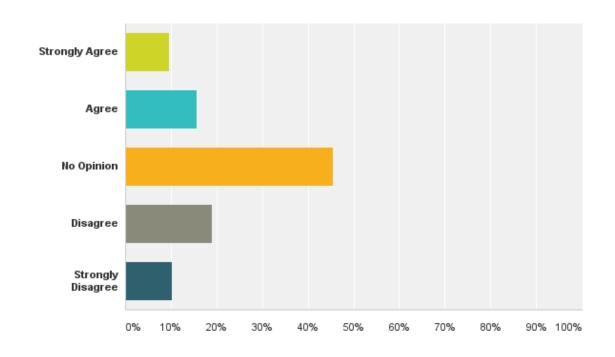
## Q29: The athletic department articulates its expectations regarding sportsmanship and proper fan behavior.



## Q29: The athletic department articulates its expectations regarding sportsmanship and proper fan behavior.

Answer Choices	Responses	
Strongly Agree	42.18%	62
Agree	48.98%	72
No Opinion	7.48%	11
Disagree	1.36%	2
Strongly Disagree	0.00%	0
Total		147

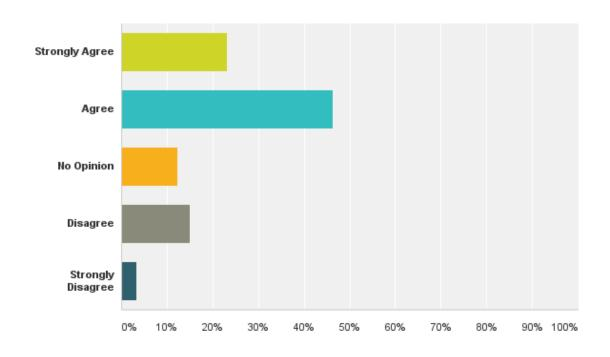
### Q30: Parental input regarding coaches is fairly considered by the administration.



## Q30: Parental input regarding coaches is fairly considered by the administration.

Answer Choices	Responses	
Strongly Agree	9.52%	14
Agree	15.65%	23
No Opinion	45.58%	67
Disagree	19.05%	28
Strongly Disagree	10.20%	15
Total		147

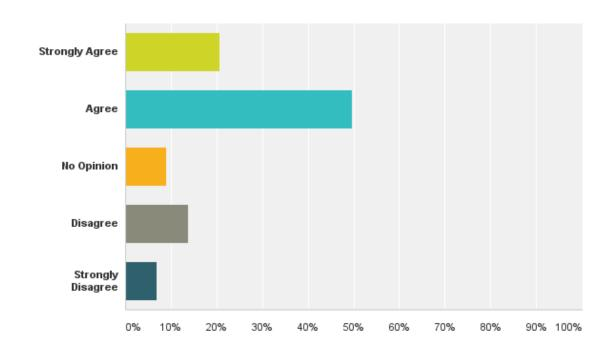
## Q31: Coaches effectively communicate their expectations of student-athletes to parents.



## Q31: Coaches effectively communicate their expectations of student-athletes to parents.

Answer Choices	Responses	
Strongly Agree	23.13%	34
Agree	46.26%	68
No Opinion	12.24%	18
Disagree	14.97%	22
Strongly Disagree	3.40%	5
Total		147

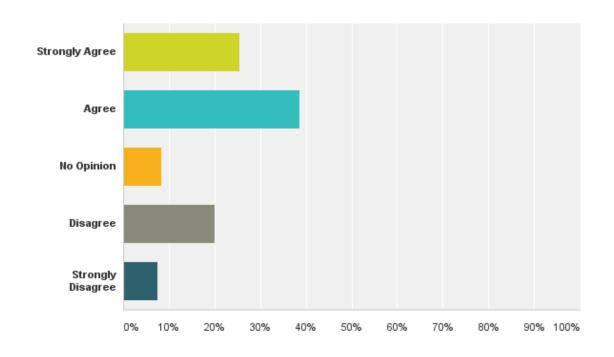
# Q32: All students are given an equal opportunity to participate in athletic programs.



# Q32: All students are given an equal opportunity to participate in athletic programs.

Answer Choices	Responses	
Strongly Agree	20.69%	30
Agree	49.66%	72
No Opinion	8.97%	13
Disagree	13.79%	20
Strongly Disagree	6.90%	10
Total		145

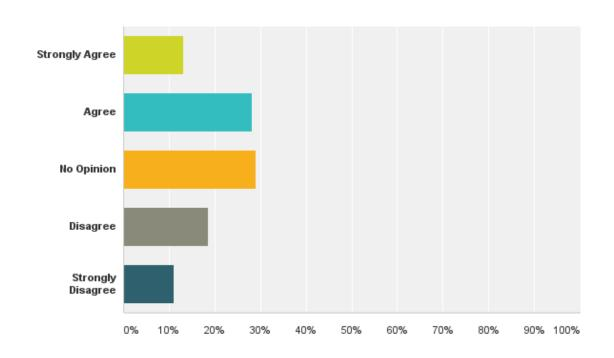
## Q33: Athletic programs in which my student athlete(s) have participated have been treated fairly.



## Q33: Athletic programs in which my student athlete(s) have participated have been treated fairly.

Answer Choices	Responses	
Strongly Agree	25.52%	37
Agree	38.62%	56
No Opinion	8.28%	12
Disagree	20.00%	29
Strongly Disagree	7.59%	11
Total		145

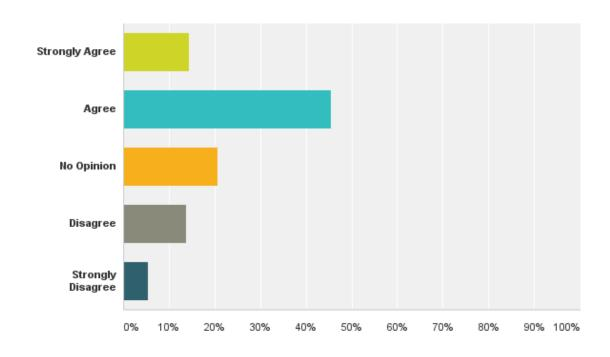
#### Q34: Boys and girls athletic programs receive equitable treatment.



#### Q34: Boys and girls athletic programs receive equitable treatment.

Answer Choices	Responses	
Strongly Agree	13.10%	19
Agree	28.28%	41
No Opinion	28.97%	42
Disagree	18.62%	27
Strongly Disagree	11.03%	16
Total		145

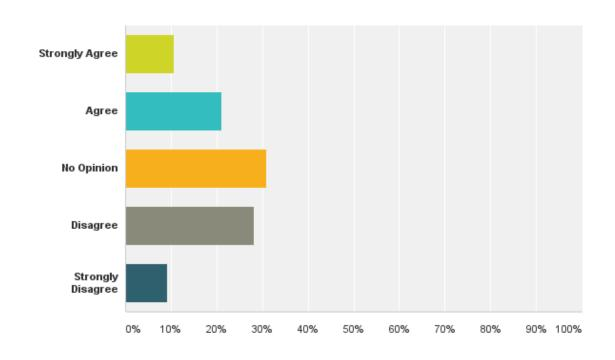
# Q35: Practice and game facilities are equitable for boys and girls sports.



# Q35: Practice and game facilities are equitable for boys and girls sports.

Answer Choices	Responses	
Strongly Agree	14.48%	21
Agree	45.52%	66
No Opinion	20.69%	30
Disagree	13.79%	20
Strongly Disagree	5.52%	8
Total		145

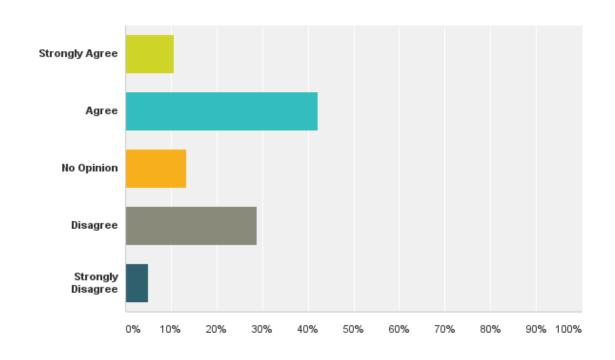
# Q36: Athletic teams are financially as well supported as those of our opponents.



## Q36: Athletic teams are financially as well supported as those of our opponents.

Answer Choices	Responses	
Strongly Agree	10.56%	15
Agree	21.13%	30
No Opinion	30.99%	44
Disagree	28.17%	40
Strongly Disagree	9.15%	13
Total		142

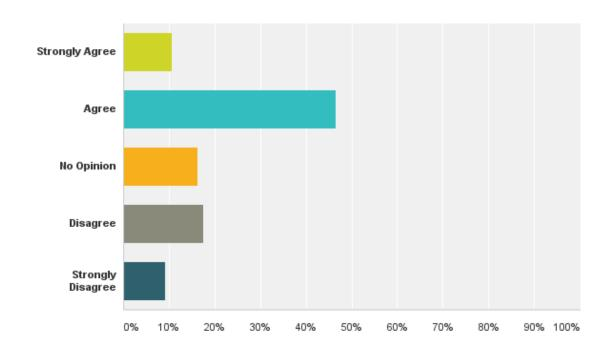
## Q37: Athletic facilities are as good as or better than those of our opponents.



## Q37: Athletic facilities are as good as or better than those of our opponents.

Answer Choices	Responses
Strongly Agree	<b>10.56</b> % 15
Agree	<b>42.25</b> % 60
No Opinion	<b>13.38</b> % 19
Disagree	<b>28.87</b> % 41
Strongly Disagree	<b>4.93</b> % 7
Total	142

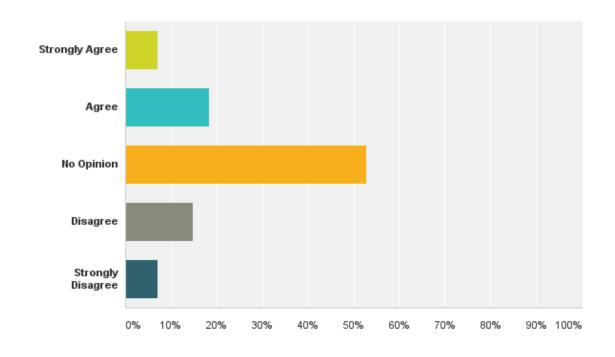
# Q38: Team uniforms are as good as or better than those of our opponents



## Q38: Team uniforms are as good as or better than those of our opponents

Answer Choices	Responses	
Strongly Agree	10.56%	15
Agree	46.48%	66
No Opinion	16.20%	23
Disagree	17.61%	25
Strongly Disagree	9.15%	13
Total		142

## Q39: The athletic department has clearly defined guidelines for booster clubs.



## Q39: The athletic department has clearly defined guidelines for booster clubs.

Answer Choices	Responses	
Strongly Agree	7.04%	10
Agree	18.31%	26
No Opinion	52.82%	75
Disagree	14.79%	21
Strongly Disagree	7.04%	10
Total		142